FoxUVTM 360nm LED TO-18 Flat Window FG360-TO18FW090



FEATURES AND APPLICATIONS

- Low UVA wavelength, highly consistent
- HVPE epitaxy process, patent protected, unique in the industry
- UV lamps for industrial curing applications and medical/biomedical uses

SPECIFICATIONS

Absolute Maximum Rating (Ta = 25°C)

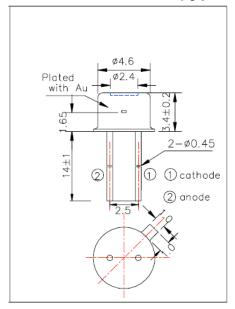
Item	Symbol	Maximum Rating	Unit
DC Forward Current	I_{f}	30	mA
Pulse Forward Current*	I_{fp}	80	mA
Reverse Current	I_{Rz}	200	mA
Operating Temperature	Topr	-20 to +80	°C
Storage Temperature	T_{stg}	-40 to +100	°C

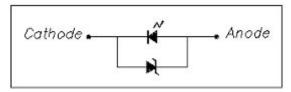
^{*}Condition: Duty Cycle: 1/10, Pulse Width: 10msec

Optical and Electrical Characteristics (Ta = 25°C)

Item	Symbol	Condition	Min	Тур.	Max	unit
Forward Voltage	V_{f}	$I_f=20mA$	3.6	4.3	5.0	V
Reverse Voltage	V_{Rz}	$I_R=5mA$	0.7	0.9	1.5	V
Peak Wavelength	λ _p	I _f =20mA	360	361	363	nm
Viewing Angle		$I_f=20mA$	-	90	-	deg.
Output Power/Flux	Po	$I_f=20mA$	200	400	700	μW

LED Dimensions (typical)





- TO-18 stem type mount
- Glass window
- 45° viewing half angle
- Covered and hermetically sealed
- Zener diode protection

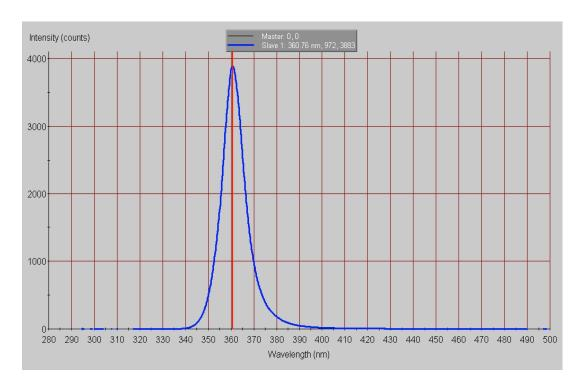
Rev. D, Jan. 2014

The Fox Group, Inc.

FoxUVTM 360nm LED TO-18 Flat Window FG360-TO18FW090



Typical Spectrum



Warnings and Handling Instructions

- UV LEDs emit intense but mainly invisible ultraviolet radiation when in operation, which may be harmful to eyes, even for brief periods.
- * DO NOT LOOK DIRECTLY INTO THE UV LED DURING OPERATION *
- * BE SURE THAT YOU AND ALL PERSONS IN THE VICINITY WEAR SAFETY GOGGLES THAT PROVIDE SUITABLE UV PROTECTION WHEN A UV LED IS OPERATING *
- * KEEP CHILDREN AWAY FROM THE OPERATING VICINITY *
- * KEEP UV LEDS OUT OF THE REACH OF CHILDREN *
- If you incorporate a UV LED into a product, be sure to provide appropriate cautionary labels and instructions.
- Please follow all standard procedures for storing, handling, cleaning, mounting, soldering, disposal, or otherwise handling LED dies or packaged LEDs, including static electricity protection.

Rev. D, Jan. 2014